New College
Florida's Honors College
Office of Institutional Research & Assessment

Profile of the Graduating Class of 2010

Number of Graduates: 153

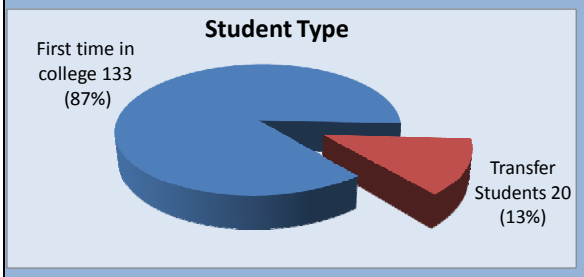

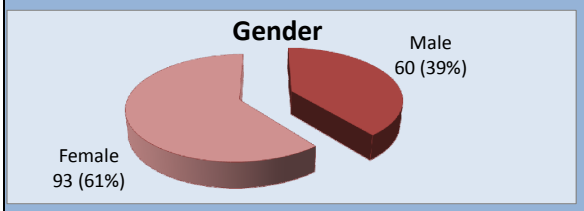

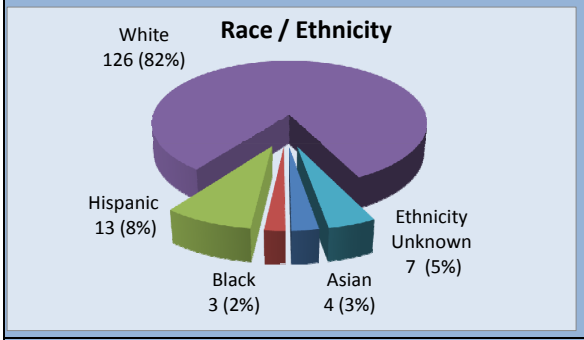

Areas of Concentration by Division[1]		
Humanities	51	26%
Natural Sciences	45	23%
Social Sciences	78	40%
Environmental Studies	4	2%
General Studies	4	2%
Interdisciplinary Studies	11	6%

Special Awards[2]

7 Fulbright Scholarships
1 U.S. Department of State Critical Language Scholarship
1 French Government Teaching Assistantship
1 Internship at the NIH's National Cancer Institute
1 Society for Applied Anthropology Invitational Presentation

Graduates Going Directly to Graduate School[3]

45 (29%)

Average Test Scores of Graduates[4]

SAT Verbal 689 / Mathematics 639 / Total 1328

ACT Composite 29

GRE Verbal 605 / Quantitative 668 / Analytical 4.4 / Subject 688

LSAT 164

Graduate and Professional School Applications and Acceptances

Type of School	Students who Applied to Graduate School	Students Accepted to Graduate School	Percentage Accepted	Students who Intend to Apply Within Eight Months	Students Who Intend to Apply Eventually (After Eight Months)	**Total Students Who Have Applied or Intend to Apply to Graduate School**
PhD Program	22	19	86%	16 (10%)	46 (30%)	121 (79%)
Masters Program	28	22	79%			
PhD and Masters	2	2	100%			
Law	5	5	100%			
Medical[5]	2	1	50%			
Totals	59	49	83%			

1 The total is 193 due to joint-disciplinary and double majors, see second page for details.
2 Data provided by the Special Assistant to the President.
3 Data obtained from the Baccalaureate Student Audit, Graduation Plan Update Survey, and the National Student Clearinghouse.
4 Based on highest self-reported or documented test scores.
5 The medical-related schools included medical schools, schools of pharmacy or veterinary schools.

New College
Florida's Honors College
Office of Institutional Research & Assessment

Duplicated Headcount of Graduate Area Of Concentrations

Class of 2010

Area of Concentration	Total Headcount	Subtotal Headcount
Anthropology	**16**	
Applied Mathematics	**4**	
Art	**6**	
Art History	**3**	
Biology	**23**	
*Biological Psychology**		*4*
Biology		*13*
*Biopsychology**		*1*
*Environmental Science**		*1*
Marine Biology		*4*
Chemistry	**7**	
Biochemistry		*3*
Chemistry		*4*
Classics	**3**	
Computational Science	**1**	
Economics	**17**	
English	**8**	
Environmental Studies	**4**	
French	**1**	
Gender Studies	**3**	
General Studies	**4**	
German Studies	**2**	
History	**3**	
Humanities	**11**	
Interdisciplinary Performance*	**1**	
International and Area Studies	**6**	
International and Area Studies		*5*
Latin American Studies		*1*
Literature	**5**	
Mathematics	**6**	
Medieval and Renaissance Studies	**3**	
Music	**2**	
Philosophy	**4**	
Philosophy		*3*
*Sociophilosophy**		*1*
Physics	**4**	
Political Science	**8**	
Psychology	**19**	
*Biological Psychology**		*4*
*Biopsychology**		*1*
Psychology		*14*
Public Policy	**2**	
Religion	**3**	
Russian Language and Literature	**1**	
Russian Studies		*1*
Social Sciences	**4**	
Sociology	**6**	
Spanish Language and Literature	**1**	
Spanish Language and Culture		*1*
Urban Studies	**2**	
Total	**193**	

Notes:
1. * Indicates special program concentration. The regularly offered areas of concentration are listed in the Fact Book.
2. Students with joint-disciplinary concentration or double area of concentration are counted more than once.